Classwork 4-9-20 Place Value

Today we will learn about Place Value in a different way!

Good morning and hello Fourth Graders from Mrs. Cronin! Today is Thursday 4/9/2020

Where To Find Your Work: https://lynncronin.weebly.com/ 4-9 G4 PVVideo

Learning Objectives: Today we will watch a video that explains Place Value in another way. It always helps me when I learn something in a few different ways!

Learning Activities: PowerPoint, Quizlet, First-In-Math

How I will see/check your work: Email lcronin@wtps.org or phone/text: 856-857-7707

How We Communicate: Email lcronin@wtps.org or phone/text: 856-857-7707

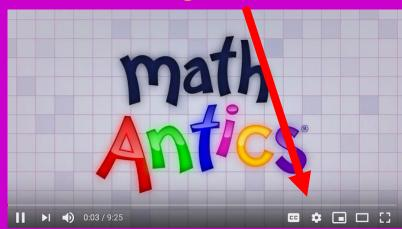
MA.3.NBT.A, MA.3.NBT.A.2, MA.3.OA.D.9, MA.3.NBT.A.2, MA.3.OA.B.5

Today we will watch a Math Antics video about Place Value.

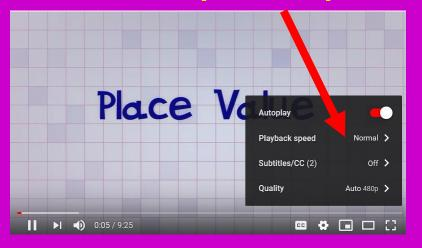
I like the way this guy teaches!

This guy talks faster than me – you can always slow it down by going to settings on the video screen.

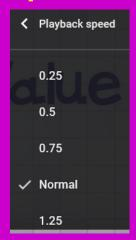
First click on the settings icon



Click on Playback Speed



Choose your speed



It looks like this:



0.5 = half speed

Let's learn about Place Value

Click on this link:

https://www.youtube.com/watch?v=T5Qf0qSSJFI

When you are done, complete the Quizlet Learn section and send me your results. Then enjoy Spring Break!

Don't forget Spring Break is next week.

After today we won't see each other until April 20th.

If you need anything call me! 856-857-7707

Send me your Quizlet Learn results!

If you have not been doing First-In-Math, spend some time on that.

Otherwise, have a great spring break!

By the way I hate this yellow background. It's hard to look at and the purple is ugly.

When we get back from spring break you guys will have a new background – probably orange.